

# SPECIFICATION SHEET: FH12-UNV-1400L-B



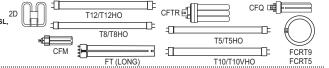
Project	Туре	Model #	
Remarks			
Description: Firehorse Emergency	Ballast for use with or without AC ballast	designed to add emergency light	ting when main AC power
interrupted for minimum of 90 minutes at	reduced illumination. The emergency balla	ast is not intended for general pu	rpose lighting applications.

is Complies with minimum light output for emergency lighting equipment as per UL 924, supplement "SH". Consult with factory when using EM Ballast with low mercury lamps (TCP). This unit has all wire leads on one end (suffixes "B").

This Ballast Will Operate Following Lamps.

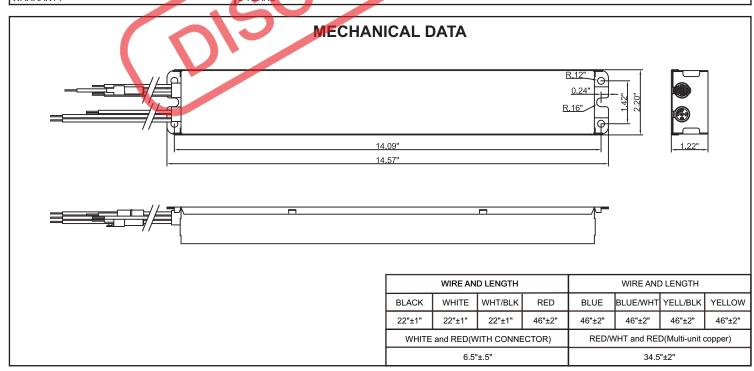
1 X F14T5, F21T5, F28T5, F35T5, F24T5H0, F39T5H0, F54T5H0 49W, F54T5H0 54W, F25T8, F32T8(32W), F40T8, F58T8, F70T8, F96T8SL, F32T8(25W), F32T8(28W), F32T8(30W), F60T8H0, F72T8H0, F48T10VH0(110W), F40T12, F60T12SL, F72T12SL, F96T12SL, F60T12H0, F72T12H0, F84T12H0, F96T12H0(95W), F96T12H0(110W), FT24/27W, FT36/39W, FT40W, FT5W, FT5W, CFTR 26W, CFTR 32W, CFTR 42W, CFM 57W, CFQ 13W, CFQ 26W, 2D28W, 2D28W, 2D28 CTF5, 40W CRT5, 55W CRT5, 40W CRT9, F80D24T8, F80D1T8

2 X F44T5 F47T5H0 F30T5H0 F47T8, F35T5 F30T8/32W, F30T43, F30T43, F40T43, F410W, F734/37W, F334/30W, CFQ 32W, CFQ 3



F802416, F80318
2 X F1415, F2415H0, F39T5H0, F17T8, F25T8, F32T8(32W), F20T12, F30T12, F40T12, FT18W, FT24/27W, FT36/39W, CFQ13W, CFQ18W, CFQ 26W, CFTR 13W, CFTR 18W, CFTR 26W, CFTR 32W, 2D28W, 2D38W

BALLAST TYPE / OUTPUT TYPE	EMERGENCY / AC		
INPUT VOLTAGE	120V - 277V ± 10%, 50/60 Hz		
AC INPUT POWER RATING	4W		
AC INPUT CURRENT RATING	60mA @ 120VAC / 40mA @ 277VAC		
BATTERY TYPE	MAINTENANCE FREE - HIGH TEMPERATURE RECHARGEABLE SEALED NI-CAD		
BATTERY VOLTAGE	12.0Vdc		
BATTERY CHARGING CURRENT	120mA		
BATTERY RATING	24.0Wh		
BATTERY CAPACITY	2.0Ah		
TEMPERATURE RATING (AMBIENT)	0°C TO 55°C (32°F TO 131°F)		
MAX INITIAL LIGHT OUTPUT	1400 LUMENS		
MINIMUM ILLUMINATION TIME	90 MINUTES		
RECHARGE TIME	24 HOURS		
TEST SWITCH TYPE	ILLUMINATED TEST SWITCH PILOT LIGHT W/ REMOTE PLATE		
CHARGING INDICATOR LIGHT TYPE	LED		
CASE PROFILE	14.5"L X 2.2"W X 1.2"H X 14.0" MOUNTING CENTER		
CASE WEIGHT	2.8 lbs.		
CASE TYPE	VANDAL RESISTANT - SEALED		
CASE CONTRUCTION	PAINTED STEEL		
WIRE CONNECTION	STANDARD WIRE LEADS		
APPROVAL CLASS	UL / CUL - LISTED FOR DAMP LOCATION - FACTORY OR FIELD INSTALLATION		
CODE COMPLIANCE	MEETS OR EXCEEDS UL924 - N.E.C AND NFPA 101 LIFE SAFETY CODE EMERGENCY OPERATING REQUIREMENT		
AC COMPATIBILITY	ELECTRONIC FLUORESCENT STANDARD AND DIMMING		
LAMP COMPATIBILITY	FLUORESCENT SINGLE/BI-PIN/4-PIN-WITHOUT INTEGRAL STARTER		
FIXTURE COMPATIBILITY	INDOOR SWITCHED AND UN-SWITCHED TYPE		
END OF LIFE (EOL) COMPATIBILITY	YES (TIME DELAY CIRCUIT)		
WARRANTY	5 YEARS		





## SPECIFICATION SHEET: FH12-UNV-1400L-B







#### APPLICATION

The FireHorse emergency ballast can be used to add emergency lighting with or without an AC ballast and with most fluorescent luminaires without affecting normal luminaire operation. The emergency ballast is designed for factory or field installation and can be mounted on top, inside, or remote from the luminaire.

If used in an emergency-only luminaire, no AC ballast is required. The FireHorse emergency ballast is not suitable for use in air handling heated air outlets, outdoor, wet, or hazardous locations. The emergency ballast should not be installed near gas or electric heaters. The FireHorse emergency ballast is rated for Indoor Dry/Damp locations, including fixtures rated for UL wet locations.



Hardware kit and instruction sheets are included with EM Ballast.

#### **OPERATION**

The FireHorse emergency ballast is designed to immediately switch to the emergency mode when the primary AC power is interrupted, illuminating one or two lamps at a reduced lumen output for a minimum of 90 minutes. Upon restoration of primary AC power; the FireHorse emergency ballast immediately returns to a battery charging mode. The LED indicator light source when illuminated indicates battery is in charge mode when AC power is applied. It is recommended and by code required to test the emergency ballast every 30 days to ensure that the ballast is functioning as evidenced by reduced illumination of one or two lamps when pushing the test switch. It is also recommended a 90 minute discharge test is performed one time every 12 months. Battery requires 24 hours to fully re-charge.

#### INSTALLATION

The FireHorse emergency ballast may be used with either a switched or un-switched luminaire. If a switched luminaire is used, an un-switched hot lead must be connected to the emergency ballast to ensure the ballast remains in an uninterrupted charge condition while primary AC power source is active. Reference Installation Instructions for appropriate wiring or contact Fulham Customer Service.

The FireHorse emergency ballast must be fed from the same branch circuit as the AC ballast. Installation is not recommended with luminaires where the ambient temperature may fall below 0° C for extended periods as this may affect the operation of the emergency ballast.

#### REMOTE MOUNTING

The FireHorse emergency ballast may be remote-installed up to half the distance the AC ballast manufacturer recommends for remote mounting the AC ballast from the lamp, or up to 50 feet, whichever is less distance. The remote test switch plate may be mounted within 50 feet of the luminaire and is subject to NEC and applicable local electrical code

### **UL and CODE COMPLIANCE**

The FireHorse emergency ballast has been tested by Underwriters Laboratories in accordance with the standards contained in UL924, "Emergency Lighting and Power Equipment", and is UL approved for factory or field installations. Emergency illumination time meets or exceeds the National Electrical Code (NEC), Life Safety Code (NFRALS) and UL 90 minute requirements. This product does not meet CEC Title 20 Code of Regulations.

### **BATTERY**

The FireHorse emergency ballast contains a uniquely constructed, high-temperature rechargeable nickel cadmium battery. The battery is sealed within the ballast housing and is not replaceable. The battery must be recycled or disposed of properly and in compliance with federal, state and local regulations.

#### **EMERGENCY ILLUMINATION**

Illiumination output varies with number of lamps, either 1 or 2 lamps, and lamp wattage requirement. The FireHorse model FH12-UNV-1400L-B is designed to produce 1400 initial emergency lumen output; if model works with 2 lamps the total initial lumens is distributed between the 2 illuminated lamps. Refer to Table 1 for average lumen output for selected lamps. This product will not operate more than one lamp in battery (EM) mode with a Rapid/Program start b

#### SPECIFICATION

Emergency lighting shall be provided by using a FireHorse emergency ballast with a standard fluorescent luminaire equipped with or without an AC ballast. The emergency ballast shall be capable of operating one or two fluorescent lamps as referenced in Table 1. The emergency ballast shall conform to specifications contained in Electrical Data Table and comply with standards set forth by the current NEC. The emergency ballast shall be UL approved for installation on top, inside, or remote from the luminaire

#### NOTE: USE OF LOW MERCURY "GREEN" LAMPS

A growing number of fluorescent lamp manufacturers have reduced the level of mercury content in their products. While this is helpful to the environment, the lower mercury content makes the lamp more difficult to start in emergency mode, particularly in a compact fluorescent cold-start emergency-only application without an AC ballast. Please contact Fulham Customer Service for further assistance if needed.

#### WARRANTY

Fulham Co., Inc. extends limited warranty only to the original purchaser or to the first user for the period of 5 years from the date of manufacture as indicated by the date code stamped on each product and when properly installed and under normal conditions of use. For additional warranty guide line, please refer to our Complete Product Catalog (www.fulham.com) OR call Customer Service at 1-323-779-2980. Due to a program of continuous improvement, Fulham Co., Inc. reserves the right to make any variation in design or construction to the equipment described.

TABLE 1
LUMEN OUTPUT CHART

EGIMEN GOTT	OT OTIAICI		
FH12-UNV-1400L-B WITHOUT INTEGRAL STARTER	WATTS	INITIAL LUMEN OUTPUT	
William Wiles Willer		1 LAMP	2-LAMPS
F14T5	14W	700-1400	700-1400
F21T5	21W	700-1400	Х
F28T5	28W	1000-1400	Х
F35T5	35W	1000-1400	Х
F24T5HO	24W	1100-1400	1100-1400
F39T5HO	39W	1100-1400	1100-1400
F54T5HO	49W	1100-1300	Х
F54T5HO	54W	1100-1300	Х
F17T8	17W	Х	700-1400
F25T8	25W	1100-1400	1100-1400
F32T8	25W	1100-1400	Х
F32T8	28W	1100-1400	X
F32T8	30W	1100-1400	X
F32T8	32W	1100-1400	1100-1400
F40T8	40W	1100-1400	X
F58T8	58W	1000-1400	X
F60T8HO	55W	1000-1400	X
F70T8	59W	1000-1400	Х
F72T8HO	65W	1000-1400	Х
F96T8SL	59W	1000-1400	Х
F48T10VHO	110W	1000-1400	Х
F20T12	20W	Х	1000-1400
F30T12	30W	Х	1000-1400
F40T12	40W	1000-1400	1000-1400
F60T12HO	75W	1000-1400	Х
F60T12SL	50W	1000-1400	Х
F72T12HO	85W	1000-1400	Х
F72T12SL	56W	1000-1400	Х
F84T12HO	100W	1000-1400	Х
F96T12HO	95W	1000-1400	Х
F96T12HO	110W	1000-1400	Х
F96T12SL	60W	1000-1400	Х
FT18W	18W	X	1000-1400
FT24W	24W	1000-1400	1000-1400
FT27W	27W	1000-1400	1000-1400
FT36W	36W	1000-1400	1000-1400
FT39W	39W	1000-1400	1000-1400
FT40W	40W	1000-1400	X
FT50W	50W	1000-1400	X
FT55W	55W	1000-1400	X
CFTR13	13W	X	1000-1400
CFTR18	18W	Х	1000-1400
CFTR26	0.0111		
	26W	1000-1400	1000-1400
CFTR32	32W	1000-1400	1000-1400
CFTR42	32W 42W	1000-1400 1000-1400	1000-1400 <b>X</b>
CFTR42 CFQ13	32W 42W 13W	1000-1400 1000-1400 700-1400	1000-1400 <b>X</b> 700-1400
CFTR42 CFQ13 CFQ18	32W 42W 13W 18W	1000-1400 1000-1400 700-1400 700-1400	1000-1400 <b>X</b> 700-1400 700-1400
CFTR42 CFQ13 CFQ18 CFQ26	32W 42W 13W 18W 26W	1000-1400 1000-1400 700-1400 700-1400 1000-1400	1000-1400 X 700-1400 700-1400 1000-1400
CFTR42 CFQ13 CFQ18 CFQ26 CFM 57W	32W 42W 13W 18W 26W 57W	1000-1400 1000-1400 700-1400 700-1400 1000-1400	1000-1400 X 700-1400 700-1400 1000-1400 X
CFTR42 CFQ13 CFQ18 CFQ26	32W 42W 13W 18W 26W 57W 22W	1000-1400 1000-1400 700-1400 700-1400 1000-1400	1000-1400 X 700-1400 700-1400 1000-1400
CFTR42 CFQ13 CFQ18 CFQ26 CFM 57W	32W 42W 13W 18W 26W 57W	1000-1400 1000-1400 700-1400 700-1400 1000-1400	1000-1400 X 700-1400 700-1400 1000-1400 X
CFTR42 CFQ13 CFQ18 CFQ26 CFM 57W CRT5 22W	32W 42W 13W 18W 26W 57W 22W	1000-1400 1000-1400 700-1400 700-1400 1000-1400 1000-1400 700-1400	1000-1400 X 700-1400 700-1400 1000-1400 X X
CFTR42 CFQ13 CFQ18 CFQ26 CFM 57W CRT5 22W CRT5 40W	32W 42W 13W 18W 26W 57W 22W 40W	1000-1400 1000-1400 700-1400 700-1400 1000-1400 1000-1400 700-1400 1000-1400	1000-1400 X 700-1400 700-1400 1000-1400 X X
CFTR42 CFQ13 CFQ18 CFQ26 CFM 57W CRT5 22W CRT5 40W CRT5 55W	32W 42W 13W 18W 26W 57W 22W 40W 55W	1000-1400 1000-1400 700-1400 700-1400 1000-1400 1000-1400 700-1400 1000-1400 1000-1400	1000-1400 X 700-1400 700-1400 1000-1400 X X X
CFTR42 CFQ13 CFQ18 CFQ26 CFM 57W CRT5 22W CRT5 40W CRT5 55W CRT9 40W	32W 42W 13W 18W 26W 57W 22W 40W 55W 40W 28W	1000-1400 1000-1400 700-1400 700-1400 1000-1400 1000-1400 700-1400 1000-1400 1000-1400 1000-1400 700-1400	1000-1400 X 700-1400 700-1400 1000-1400 X X X X X 700-1400
CFTR42 CFQ13 CFQ18 CFQ26 CFM 57W CRT5 22W CRT5 40W CRT5 55W CRT9 40W 2D28W 2D38W	32W 42W 13W 18W 26W 57W 22W 40W 55W 40W 28W 38W	1000-1400 1000-1400 700-1400 700-1400 1000-1400 1000-1400 1000-1400 1000-1400 1000-1400 700-1400 700-1400 700-1400	1000-1400 X 700-1400 700-1400 1000-1400 X X X X X 700-1400 700-1400
CFTR42 CFQ13 CFQ18 CFQ26 CFM 57W CRT5 22W CRT5 40W CRT5 55W CRT9 40W 2D28W	32W 42W 13W 18W 26W 57W 22W 40W 55W 40W 28W	1000-1400 1000-1400 700-1400 700-1400 1000-1400 1000-1400 700-1400 1000-1400 1000-1400 1000-1400 700-1400	1000-1400 X 700-1400 700-1400 1000-1400 X X X X X 700-1400

Partial list of lamps operated - contact Fulham Customer Service when referencing alternative lamps - lumen ratings may vary with lamp specifications, light loss, lamp and luminaire maintenance and other utilization factors. NOTE: WIRING DIAGRAMS SHOWN ON SEPARATE SHEET

"X" INDICATES LAMP COMBINATION NOT COMPATIBLE

Fulham Co. Inc. Address: 12705 South Van Ness Ave., Hawthorne, CA 90250 Tel.: 1-323-779-2980, Fax.: 1-323-754-9060. Website: www.fulham.com

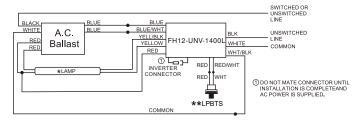


# SPECIFICATION SHEET: FH12-UNV-1400L-B

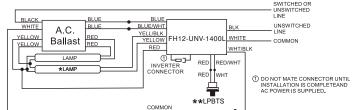


EMERGENCY BALLAST AND AC BALLAST MUST BE FED FROM THE SAME BRANCH CIRCUIT TYPICAL SCHEMATICS ONLY. MAY BE USED WITH OTHER BALLASTS. CONSULT THE FACTORY FOR OTHER WIRING DIAGRAMS.

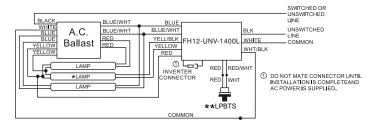
## 1. ONE (1) LAMP RAPID START AC BALLAST



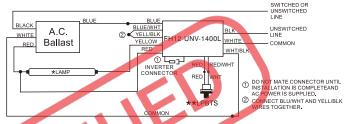
### 2. TWO (2) LAMPS RAPID START AC BALLAST



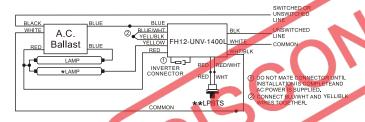
### 3. THREE (3) LAMPS RAPID START AC BALLAST



### 4. ONE (1) LAMP INSTANT START AC BALLAST



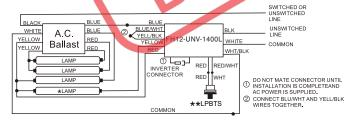
### 5. TWO (2) LAMPS INSTANT START AC BALLAST



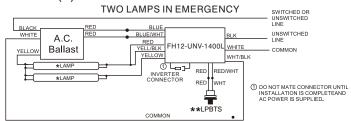
### 6. THREE (3) LAMPS INSTANT START AC BALLAST



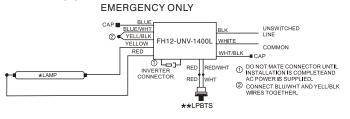
# 7. FOUR (4) LAMPS INSTANT START AC BALLAST



# 8.TWO (2) LAMPS INSTANT START AC BALLAST



### 9. ONE (1) LAMP WITHOUT AC BALLAST



NOTE: THIS PRODUCT <u>WILL NOT</u> OPERATE MORE THAN ONE LAMP IN BATTERY (EM) MODE WITH A RAPID/PROGRAM START BALLAST.

\*AC / EMERGENCY

\*\*LIGHTED PUSH BUTTON TEST SWITCH (LPBTS)

**USE PROPER CAPS TO TAP UNUSED LEADS**