



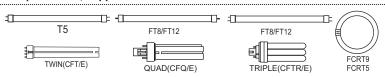
Project	Type	Model #
Remarks		

Description: Firehorse Emergency Ballast for use with or without AC ballast designed to add emergency lighting when main AC power is interrupted for minimum of 90 minutes at reduced illumination. The emergency ballast is not intended for general purpose lighting applications. Complies with minimum light output for emergency lighting equipment as per UL 924, supplement "SH".

This Ballast Will Operate Following Lamps.

1 X F14T5, F21T5, F28T5, F39T5HO, F25T8, F32T8, F40T8, F40T12, FT18W, FT36W, FT40W, CFQ 13W, CFQ 18W, CFQ 26W, CFTR 42W, CRT9 20W, 40W CRT9, FB32T8, FB34T12

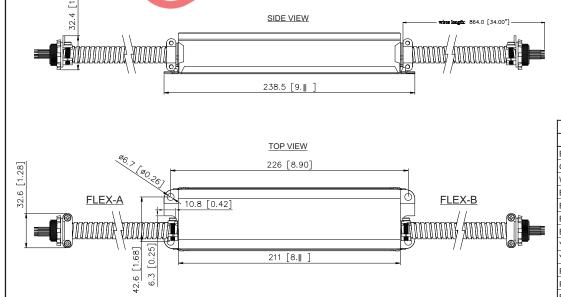
2 X F14T5, FT 18W, CFQ 13W, CFQ 18W



ELECTRICAL DATA

BALLAST TYPE / OUTPUT TYPE	EMERGENCY/AC				
INPUT VOLTAGE	120V OR 277V ± 10%, 60 Hz				
AC INPUT POWER RATING	3.8W				
AC INPUT CURRENT RATING	270mA				
BATTERY TYPE	MAINTENANCE FREE - HIGH TEMPERATURE RECHARGEABLE SEALED NI-CAD				
BATTERY VOLTAGE	3.6Vdc				
BATTERY CHARGING CURRENT	280mA				
BATTERY RATING	14.4Wh				
BATTERY CAPACITY	4.0Ah				
TEMPERATURE RATING (AMBIENT)	0°C TO 50°C (32°F TO 122°F)				
MAX INITIAL LIGHT OUTPUT	750 LUMENS				
MINIMUM ILLUMINATION TIME	90 MINUTES				
RECHARGE TIME	24 HOURS				
TEST SWITCH TYPE	ILLUMINATED TEST SWITCH PILOT LIGHT W/ REMOTE PLATE				
CHARGING INDICATOR LIGHT TYPE	LED				
CASE PROFILE	9.4"L X 2.4"W X 1.5"H X 8.9" MOUNTING CENTER				
CASE WEIGHT	3.0 lbs.				
CASE TYPE	VANDAL RESISTANT - SEALED				
CASE CONTRUCTION	PAINTED STEEL SILVER FINISH W. 2' FLEX CONDUIT ON BOTH ENDS				
WIRE CONNECTION	DUAL FLEX CONDUIT W/ HIPS STANDARD WIRE LEADS				
APPROVAL CLASS	UL - LISTED FOR DAMP LOCATION - FACTORY OR FIELD INSTALLATION				
CODE COMPLIANCE	MEETS OR EXCEEDS UL924 - N.E.C AND NFPA 101 LIFE SAFETY CODE EMERGENCY OPERATING REQUIREMENT				
AC COMPATIBILITY	ELECTRONIC FLUORESCENT - STANDARD AND DIMMING				
LAMP COMPATIBILITY	4-PIN FLUORESCENT WITHOUT INTEGRAL STARTER				
LUMINAIRE COMPATIBILITY	INDOOR SWITCHED AND UN-SWITCHED TYPE				
END OF LIFE (EOL) COMPATIBILITY	YES (TIME DELAY CIRCUIT)				
WARRANTY	2 YEARS				

MECHANICAL DATA



Flex-A		Flex-B		
Wire Color	Wire Length	Wire Color	Wire Length	
Black	34.0"	Violet	34.0"	
Orange	34.0"	Violet	34.0"	
White	34.0"	Violet	34.0"	
Blue	34.0"	Brown	34.0"	
Blue/White	34.0"	White /Black	34.0"	
Brown	34.0"	White /Black	34.0"	
Brown	34.0"			
Yellow	34.0"			
Yellow	34.0"			
Red	34.0"			
Red/White	34.0"			
Black/Brown	34.0"			
Black/Brown	34.0"			

38 [1.50]

WIRE LENGTH (Inches)





APPLICATION

The FireHorse emergency ballast can be used to add emergency lighting with or without an AC ballast and with most fluorescent luminaires without affecting normal luminaire operation. The emergency ballast is designed for factory or field installation and can be mounted on top, inside, or remote from the luminaire.

If used in an emergency-only luminaire, no AC ballast is required. The FireHorse emergency ballast is not suitable for use in air handling heated air outlets, outdoor, wet, or hazardous locations. The emergency ballast should not be installed near gas or electric heaters. The FireHorse emergency ballast is rated for Indoor Dry/Damp locations, including Luminaire rated for UL wet locations .

OPERATION

The FireHorse emergency ballast is designed to immediately switch to the emergency mode when the primary AC power is interrupted, illuminating one or two lamps at a reduced lumen output for a minimum of 90 minutes. Upon restoration of primary AC power; the FireHorse emergency ballast immediately returns to a battery charging mode. The LED indicator light source when illuminated indicates battery is in charge mode when AC power is applied. It is recommended and by code required to test the emergency ballast every 30 days to ensure that the ballast is functioning as evidenced by reduced illumination of one or two lamps when pushing the test switch. It is also recommended a 90 minute discharge test is performed one time every 12 months. Battery requires 24 hours to fully re-charge.

INSTALLATION

The FireHorse emergency ballast may be used with either a switched or un-switched luminaire. If a switched luminaire is used, an un-switched hot lead must be connected to the emergency ballast to ensure the ballast remains in an uninterrupted charge condition while primary AC power source is active. Reference Installation Instructions for appropriate wiring or contact Fulham Customer Service.

The FireHorse emergency ballast must be fed from the same branch circuit as the AC ballast. Installation is not recommended with luminaires where the ambient temperature may fall below 0° C for extended periods as this may affect the operation of the emergency ballast.

REMOTE MOUNTING

The FireHorse emergency ballast may be remote-installed up to half the distance the AC ballast manufacturer recommends for remote mounting the AC ballast from the lamp, or up to 50 feet, whichever is less distance. The remote test switch plate may be mounted within 50 feet of the luminaire and is subject to NEC and applicable local electrical code.

UL and CODE COMPLIANCE

The FireHorse emergency ballast has been tested by Underwriters Laboratories in accordance with the standards contained in UL924, "Emergency Lighting and Power Equipment", and is UL approved for factory or field installations. Emergency illumination time meets or exceeds the National Electrical Code (NEC), Life Safety Code (NFPA-LSC) and UL 90 minute requirements. This product does not meet CEC Title 20 Code of Regulations.

The FireHorse emergency ballast contains a uniquely constructed, high-temperature rechargeable nickel cadmium battery. The battery is sealed within the ballast housing and is not replaceable. The battery must be recycled or disposed of properly and in compliance with federal, state and local regulations.

EMERGENCY ILLUMINATION

Illumination output varies with number of lamps, either 1 or 2 lamps, and lamp wattage requirement. The FireHorse model FH1-DUAL-750CFL is designed to produce 300-750 initial emergency lumens output; if model works with 2 lamps the total initial lumens is distributed between the 2 illuminated lamps. Refer to Table 1 for average lumen output for selected lamps.

SPECIFICATION

Emergency lighting shall be provided by using a FireHorse emergency ballast with a standard fluorescent luminaire equipped with or without an AC ballast. The emergency ballast shall be capable of operating one or two fluorescent lamps as referenced in Table 1 The emergency ballast shall conform to specifications contained in Electrical Data Table and comply with standards set forth by the current NEC. The emergency ballast shall be UL approved for installation on top, inside, or remote from the luminaire.

NOTE: USE OF LOW MERCURY "GREEN" LAMPS

A growing number of fluorescent lamp manufacturers have reduced the level of mercury content in their products. While this is helpful to the environment, the lower mercury content makes the lamp more difficult to start in emergency mode, particularly in a compact fluorescent cold-start emergency-only application without an AC ballast. Please contact Fulham Customer Service for further assistance if needed.

WARRANTY

Fulham Co., Inc. extends limited warranty only to the original purchaser or to the first user for the period of 2 years from the date of manufacture as indicated by the date code stamped on each product and when properly installed and under normal conditions of use. For additional warranty guide line, please refer to our Complete Product Catalog (www.fulham.com) OR call Customer Service at 1-323-779-2980. Due to a program of continuous improvement, Fulham Co., Inc. reserves the right to make any variation in design or construction to the equipment described.







Hardware kit and instruction sheets are included with EM Ballast.

TABLE 1 LUMEN OUTPUT CHART							
FH1-DUAL-750CFL WITHOUT INTEGRAL	WATTS	INITIAL LUMEN OUTPUT	VIOLET LEADS	INITIAL LUMEN OUTPUT	VIOLET LEADS		
STARTER		1 LAMP	1 LAMP	2-LAMPS	2-LAMPS		
F14T5	14W	400	OPEN	500	OPEN		
F21T5	21W	550	OPEN	Х	Х		
F28T5	28W	600	OPEN	Х	Х		
F39T5HO	39W	650	OPEN	Х	Х		
F25T8	25W	600	OPEN	Х	Х		
F32T8	32W	675	OPEN	Х	Х		
F40T8	40W	700	OPEN	х	х		
F40T12	40W	650	OPEN	х	х		
CFQ13W	13W	450	CLOSED	500	CLOSED		
CFQ 18W	18W	500	CLOSED	575	OPEN		
CFQ 26W	40W	575	CLOSED	Х	Х		
CFTR 42W	42W	750	CLOSED	х	Х		
FT18W	18W	525	CLOSED	625	OPEN		
FT36W	36W	600	OPEN	х	х		
FT40W	40W	650	OPEN	Х	Х		
CRT9 20W	20W	575	OPEN	Х	Х		
CRT9 40W	40W	625	OPEN	Х	Х		
FB32T8	32W	650	OPEN	х	Х		
FB34T12	34W	600	OPEN	Х	Х		

Full compatible lamp list - lumen ratings may vary with lamp specifications, light loss, lamp and luminaire maintenance and other utilization factors. NOTE: WIRING DIAGRAMS SHOWN ON SEPARATE SHEET

"X" INDICATES LAMP COMBINATION NOT COMPATIBLE

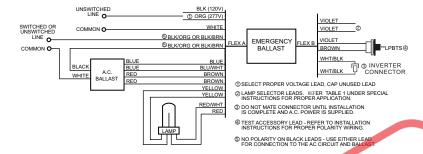




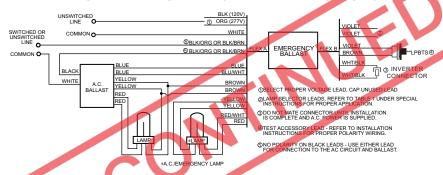
EMERGENCY BALLAST AND AC BALLAST MUST BE FED FROM THE SAME BRANCH CIRCUIT TYPICAL SCHEMATICS ONLY, MAY BE USED WITH OTHER BALLASTS. CONSULT THE FACTORY FOR OTHER WIRING DIAGRAMS.

WIRING DIAGRAMS FOR ONE LAMP EMERGENCY OPERATION

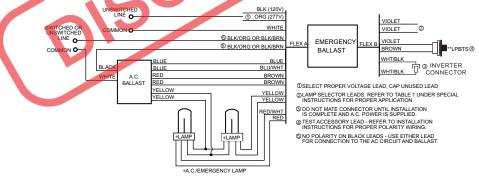
1. ONE LAMP RAPID START BALLAST



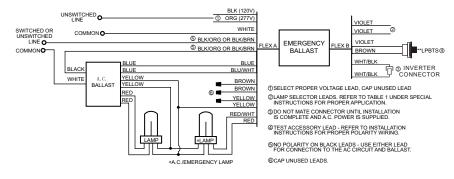
2. TWO LAMP RAPID START BALLAST WITH ONE LAMP EMERGENCY OPERATION



3. TWO LAMP RAPID START BALLAST WITH TWO LAMP EMERGENCY OPERATION



4. ALTERNATE TWO LAMP RAPID START BALLAST WITH ONE LAMP EMERGENCY OPERATION



*AC / EMERGENCY

**LIGHTED PUSH BUTTON TEST SWITCH (LPBTS)

USE PROPER CAPS TO TAP UNUSED LEADS

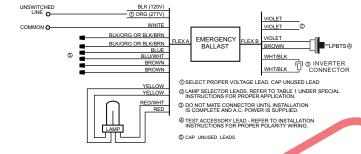




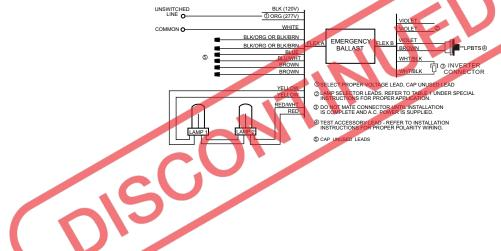
EMERGENCY BALLAST AND AC BALLAST MUST BE FED FROM THE SAME BRANCH CIRCUIT TYPICAL SCHEMATICS ONLY, MAY BE USED WITH OTHER BALLASTS, CONSULT THE FACTORY FOR OTHER WIRING DIAGRAMS.

WIRING DIAGRAMS FOR ONE LAMP EMERGENCY OPERATION

5.ONE LAMP ONLY EMERGENCY



6. TWO LAMP EMERGENCY ONLY



*AC / EMERGENCY

**LIGHTED PUSH BUTTON TEST SWITCH (LPBTS)

USE PROPER CAPS TO TAP UNUSED LEADS