

### T12400850-32E10

#### **SPECIFICATIONS**



Constant Current LED Driver

Output Wattage: 32W

Nominal Input Voltage: 240Vac,50Hz

• Output Current : 850mA± 8%

PC Cabinet

Output voltage range of 21-38Vdc

• Suitable For Dry and Damp Locations

Surge Immunity 4KV

### **General Specifications**

Note: Suitable for Indoor application only

Rated Input Voltage	240Vac ±15%,50Hz		
Operating Input Voltage Range	100-277Vac,50Hz		
Input Current	0.39A Max @ 100Vac, 0.16 A Max @ 240Vac		
Input Power	37W Max (@ Rated I/P voltage at Max Load)		
Power Factor	0.98		
THD	<10% (@ Rated I/P voltage at Max Load)		
Efficiency	88% (@ 240Vac at Max Load)		
Driver Type	Constant Current		
Output Current	850mA ±8%		
Output Voltage Range	21-38Vdc		
Output Power	32W Max		
Number of Output Channels	1 Channel		
Output Type	Class II		
Ambient Operating Temperature Range	-25°C to 50°C		
Max. Case Temperature	70°C		
Input Surge Protection	L-N - 4KV		
Protections	Input Over Current : Non Resettable (Fuse)		
	Input Over Voltage : 320Vac Operation for 48Hrs, 360Vac Operation for 2Hrs		
	Input Under Voltage : NA		
	Output Short Circuit : Auto Recovery (HICCUP Mode)		
	Output Open Circuit : Auto Recovery (HICCUP Mode)		
	Output to Ground short : YES		
	Output Overload : YES		
	Over Temperature : NA		
Service Life	50,000 Hours @ Tc Max		
Approvals / Class	SELV Equivalent ; Dry and Damp Locations		
Warranty	03 Years		
Weight	0.160 Kg		

Fulham extends a limited warranty only to the original purchaser or to the first user for a period of 03 years @ Tc 70°C from the date of manufacture when properly installed and operated under normal conditions of use. For complete terms and conditions, please reference the Fulham Product Catalog (www.fulham.com). Due to a program of continuous improvement, Fulham reserves the right to make modifications or variations in design or construction to the equipment described. © Fulham Company Limited, All Rights Reserved.



# T12400850-32E10

**SPECIFICATIONS** 



Figure 1

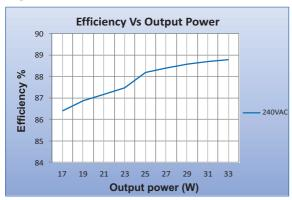


Figure 2

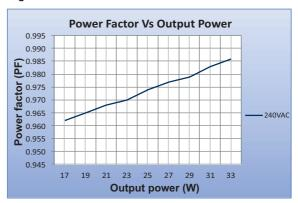


Figure 3

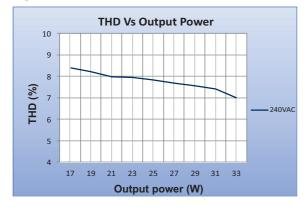


Figure 4

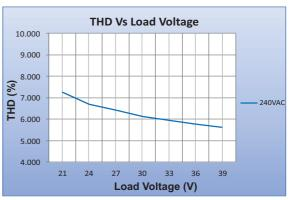
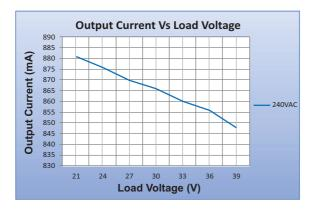


Figure 5



Fulham extends a limited warranty only to the original purchaser or to the first user for a period of <u>03 years @ Tc 70°C</u> from the date of manufacture when properly installed and operated under normal conditions of use. For complete terms and conditions, please reference the Fulham Product Catalog (www.fulham.com). Due to a program of continuous improvement, Fulham reserves the right to make modifications or variations in design or construction to the equipment described. © Fulham Company Limited, All Rights Reserved.

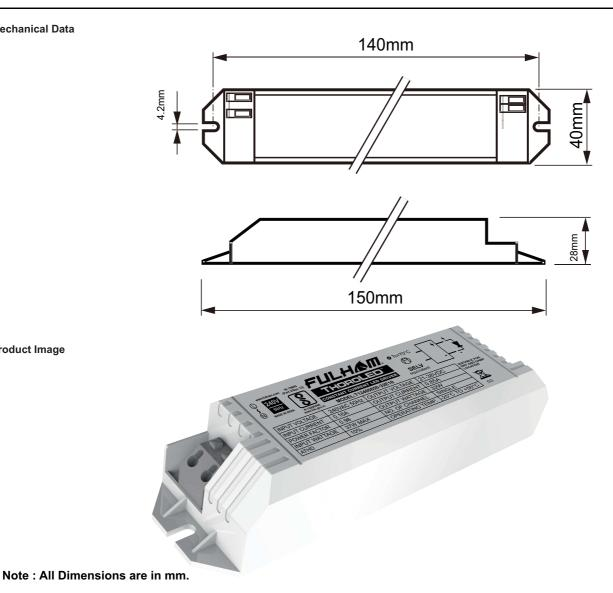


## T12400850-32E10

**SPECIFICATIONS** 

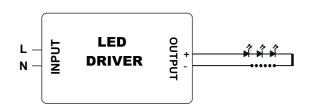


**Mechanical Data** 



**Wiring Diagrams** 

**Product Image** 



2 PIN	GREY	LINE
CONNECTOR	GREY	NEUTRAL

2 PIN	ORANGE	POSITIVE
CONNECTOR	GREY	NEGATIVE

**Installation Instructions:** 

Connect Wires as per details given on the Driver Screen. Keep proper ventilation around the LED Driver and do not stack any object on it. Also a 10-15 cm clearance must be kept when the adjacent device is a heat source. Do not exceed the declared Hot spot temperature(Tc max) under any circumstances.

Fulham extends a limited warranty only to the original purchaser or to the first user for a period of <u>03 years @ Tc 70°C</u> from the date of manufacture when properly installed and operated under normal conditions of use. For complete terms and conditions, please reference the Fulham Product Catalog (www.fulham.com). Due to a program of continuous improvement, Fulham reserves the right to make modifications or variations in design or construction to the equipment described. © Fulham Company Limited, All Rights Reserved.